CONTROLLER **SERIES CRB100**

ESBE series CRB100 is an indoor sensor based controller with integrated actuator, highly user friendly interface and quick and simple installation. Settings are done via a room display unit with integrated indoor sensor, which can either be connected to the actuator unit through cable (CRB110) or through wireless radio connection (CRB120).

OPERATION

The series CRB100 controller is designed to provide a high level of comfort and at the same time provide energy savings for the house owner.

The controller consists of two main parts, the actuator unit and the room display unit.

- Room display unit in modern design, which contains the indoor temperature sensor and in which all settings, such as day to day climate adjustments as well as the internal day and weekly program, are set.
- The actuator unit can be connected to the room display unit either by wireless radio connection (CRB120) for easy installation or by cable (CRB110).

With the inbuilt timer, with day and week program, there are possibilities to have day and night settings with an alternative temperature for even further energy savings. The alternative temperature can also be activated by an external equipment, for example the ESBE GSM-module CRB915. With this equipment the target temperature can be changed easily from a cell phone.

CRB114 is available with auxiliary switch pump control based on valve position, including a pre-assembled external connection box for easy installation.

MOUNTING

To provide the best comfort, the room display unit should be placed in a central open area in the house, out of direct sunlight.

Power supply by 230 V AC adapter complete with transformer, 1,5 m cable and wall socket plug. Flow pipe sensor with 1,5 m cable included (longer cable is available as accessory). The flow sensor must be carefully insulated from the ambient temperature.

Thanks to the special interface between the controller series CRB100 and the ESBE valve series VRG, VRB and VRH, the unit as a whole has a unique stability and precision when regulating.

OPTIONAL EQUIPMENT

Art. No. 17053100 _____ CRA911 Flow pipe sensor, 5m cable





CRR111 Cable

CRR114 Cable, timer, pump control



CRB122/CRB125 Wireless, timer

SUITABLE MIXING VALVES

- Series VRG100
- Series VRG200
- Series VRG300
- Series VRH100
- Series VRB100
- Series MG*
- Series G
- Series F ≤ DN50
- Series BIV
- Series T and TM
- Series H and HG
- * Not 5MG

ADAPTOR KITS

Required adaptor kits for easily fitting onto an ESBE rotary mixing valve series VRG, VRB and VRH is supplied with each controller. Adaptor kits can also be ordered separately. Art. No.

16000500 _ ESBE valve series VRG, VRH, VRB, G, MG, F, BIV, T, TM, H, HG

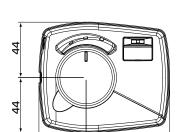
Adaptor kits for other mixing valves are available as follows: Art. No. 16000600 16000700 Watts 16000800______ Honeywell Corona 16000900 _____Lovato 16001000 _____ ____Wita Minimix, Maximix 16001100

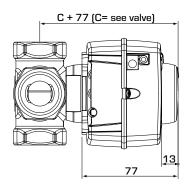
TECHNICAL DATA	
Ambient temperature:	max. +55°C
Temperature range:	
Flow pipe sensor	_+5 to +95°C
Room sensor	
Enclosure rating - Actuator unit:	
- Room display unit:	
Protection class:	II
- Room display unit - wireless: 2>	
Power consumption - 230 V AC:	10 VA
Battery endurance, wireless room display unit:	
Rating auxiliary switch:6	
Torque:	
Running time at max. speed:	
ErP Temperature controls class:	
Energy efficiency contribution:	
Weight:	
Room display unit cable:	
Radio frequency CRB120:	
ITU region 1 approved acc. to	EN 300220-2
(C LVD 2014/35/EU	
CE LVD 2014/35/EU EMC 2014/30/EU	
RoHS 2011/65/EU	

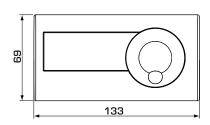
RED 2014/53/EU



CONTROLLER SERIES CRB100









Installation dimensions for Controller Series CRB100 with ESBE VRG100, VRG200, VRG300, VRH100 and VRB100 mixing valves

67

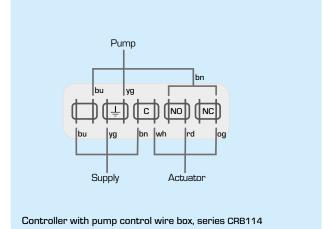
Installation dimensions for Room display units

SERIES CRB100

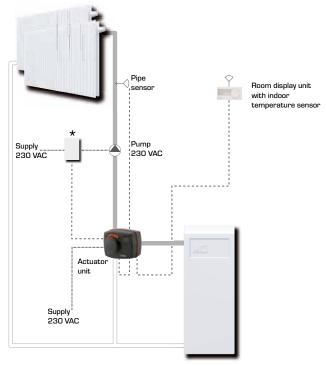
Art. No.	Reference	Voltage [V AC]	Torque [Nm]	Room display unit	Note	Replaces
12660100	CRB111	230 6		0-1-1-	Without internal timer	
12661400	CRB114		Cable	With pump control wire box	12660300	
12662200	CRB122		Ь	Minalaga		12662100
12662500	CRB125			Wireless	Transformer with UK plug	

WIRING

The controller should be preceded by a multi-pole contact breaker in the fixed installation.



INSTALLATION EXAMPLE



 * Only for CRB114, Controller with pump control wire box

